### **Technical data sheet**

### **IS 8 support**

**Item number: 6361099** 





I support with welded head plate. For fastening to horizontal concrete ceilings and steel girders.

Single and double-sided brackets of type AS 15, AS 30 and AS 55 can be fastened to the IS 8 K suspended support. The height of the brackets is infinitely ad-





Steel



Hot-dip galvanised

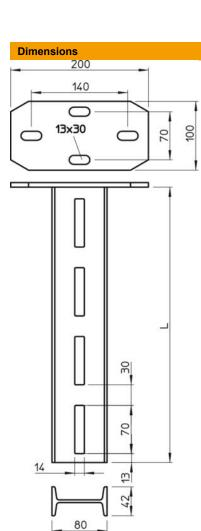
#### Master data

6361099
IS 8 K 50 FT
Support
with welded head plate
OBO
80x42x500
Steel
Hot-dip galvanised
DIN EN ISO 1461
1
Piece
379.9 kg
kg/100 pc.

# Technical data sheet IS 8 support








Length	500 mm
Width	80 mm
Height	42 mm

### Technical data

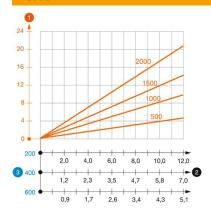
Version for	I profile
Bracket length 200	9.6 kN
Bracket length 400	7 kN
Bracket length 600	5 kN
Maintain electrical functions	no
Hole width	14 mm
Material thickness	4 mm
Maximum tensile load	12 kN
With toothing	no
Slot width	70 mm

## Technical data sheet IS 8 support









BZ3 12x110/0-35

#### Load diagram, I support, type IS 8 K

Bending of the end of the suspended support at permitted bracket load

Permitted bracket load in kN without man load

Bracket length in mm

6.60

Load curves with support lengths in mm

Characteristic anchor load values for IS 8 K suspended support											
	Single-sided load										
		Max. load [kN]									
		Bracket width [r	nm]								
	Anchor type	110	210	310	410	510	610				
	BZ3 10x90/0-30	4.84	3.64	2.92	2.44	2.10	1.83				

4.04

3.37

2.89

2.53

Max. total load F = cable weight + cable tray + bracket + suspended support. The tabular values for double-sided loads take the available axis spacing ai = 10 cm into account. The stated values are based on uncracked concrete of compressive strength C20/25. Please comply with the installation conditions of ETA(anchors).

5.02