## Technical data sheet US 3 support FT







Suspended support (U profile) of dimensions 50 x 30 mm with welded head plate.

For fastening to horizontal concrete ceilings and steel girders. For bracket widths of 400 mm or more, or if the bracket is mounted at the end of a suspended support, we recommend the use of the spacer, type DSK 25.



St

Steel



Hot-dip galvanised

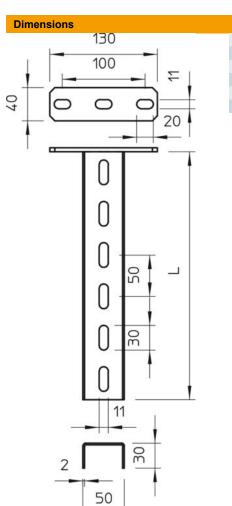
#### Master data

Item number	6342357
Туре	US 3 K 50 FT
Description 1	Support
Description 2	with welded head plate
Manufacturer	OBO
Dimension	50x30x500
Material	Steel
Surface	Hot-dip galvanised
Surface standard	DIN EN ISO 1461
Smallest sales unit	1
Unit of quantity	Piece
Weight	92.3 kg
Weight unit	kg/100 pc.
Unit of quantity Weight	Piece 92.3 kg

# Technical data sheet US 3 support FT



Item number: 6342357



Length	500 mm
Length	1.64 ft
Width	50 mm
Height	30 mm
Plate thickness	0.08 in
Dimension L	500 mm

### Technical data

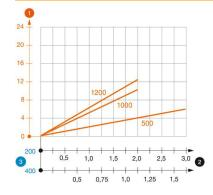
Version for	U profile
Bracket length 200	2.7 kN
Bracket length 400	1.5 kN
Maintain electrical functions	yes
Material thickness	2 mm
Maximum tensile load	5 kN
With toothing	no

## Technical data sheet US 3 support FT



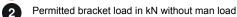


#### Loads



#### Load diagram, U support, type US 3 K

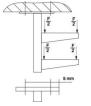
Bending of the end of the suspended support at permitted bracket load



Bracket length in mm

Load curves with support lengths in mm

### Characteristic anchor load values for US 3 K suspended support Single-sided load



	Max. load [kN]							
	Bracket width [mm]							
Anchor type	110%	210	310	410				
BZ-U 8-10-21/75	2.18	1.59	1.25	1.02				
BZ3 10x90/0-30	3.05	2.00	1.49	1.18				

Max. total load F = cable weight + cable tray + bracket + suspended support. The tabular values for double-sided loads take the available axis spacing ai = 10 cm into account. The stated values are based on uncracked concrete of compressive strength C20/25. Please comply with the installation conditions of ETA(anchors).