Technical data sheet

US 3 support A2

Item number: 6342411





Suspended support (U profile) of dimensions 50 x 30 mm with welded head plate

For fastening to horizontal concrete ceilings and steel girders. For bracket widths of 400 mm or more, or if the bracket is mounted at the end of a suspended support, we recommend the use of the spacer, type DSK 25.



A2

Stainless steel

2B

Bright, treated

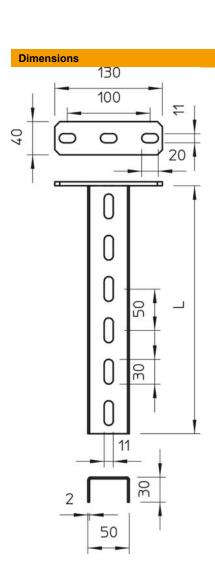
Master data

Item number 6342411 Type US 3 K 70 A2 Description 1 Support Description 2 with welded head plate Manufacturer OBO Dimension 50x30x700 Material Stainless steel Surface Bright, treated Surface standard Smallest sales unit 1 Unit of quantity Piece Weight 110 kg Weight unit kg/100 pc.		
Description 1 Support Description 2 with welded head plate Manufacturer OBO Dimension 50x30x700 Material Stainless steel Surface Bright, treated Surface standard Smallest sales unit 1 Unit of quantity Piece Weight 110 kg	Item number	6342411
Description 2 with welded head plate Manufacturer OBO Dimension 50x30x700 Material Stainless steel Surface Bright, treated Surface standard Smallest sales unit 1 Unit of quantity Piece Weight 110 kg	Туре	US 3 K 70 A2
Manufacturer OBO Dimension 50x30x700 Material Stainless steel Surface Bright, treated Surface standard Smallest sales unit 1 Unit of quantity Piece Weight 110 kg	Description 1	Support
Dimension 50x30x700 Material Stainless steel Surface Bright, treated Surface standard Smallest sales unit 1 Unit of quantity Piece Weight 110 kg	Description 2	with welded head plate
Material Stainless steel Surface Bright, treated Surface standard Smallest sales unit 1 Unit of quantity Piece Weight 110 kg	Manufacturer	OBO
Surface Bright, treated Surface standard Smallest sales unit 1 Unit of quantity Piece Weight 110 kg	Dimension	50x30x700
Surface standard Smallest sales unit Unit of quantity Piece Weight 110 kg	Material	Stainless steel
Smallest sales unit 1 Unit of quantity Piece Weight 110 kg	Surface	Bright, treated
Unit of quantity Piece Weight 110 kg	Surface standard	
Weight 110 kg	Smallest sales unit	1
	Unit of quantity	Piece
Weight unit kg/100 pc.	Weight	110 kg
	Weight unit	kg/100 pc.

Technical data sheet US 3 support A2







Length	700 mm
Width	50 mm
Height	30 mm

Technical data

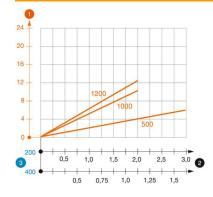
Version for	U profile
Bracket length 200	2.1 kN
Bracket length 400	1.1 kN
Maintain electrical functions	no
Material thickness	2 mm
Maximum tensile load	5 kN

Technical data sheet US 3 support A2

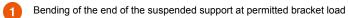


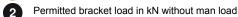


Loads



Load diagram, U support, type US 3 K

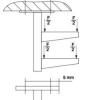




Bracket length in mm

Load curves with support lengths in mm

Characteristic anchor load values for US 3 K suspended support Single-sided load



	Max. load [kN]					
	Bracket width [mm]					
Anchor type	110%	210	310	410		
BZ3 8x75/0-20	2.18	1.59	1.25	1.02		
BZ3 10x90/0-30	3.05	2.00	1.49	1.18		
	'					

Max. total load F = cable weight + cable tray + bracket + suspended support. The tabular values for double-sided loads take the available axis spacing ai = 10 cm into account. The stated values are based on uncracked concrete of compressive strength C20/25. Please comply with the installation conditions of ETA(anchors).